

Milan, 10 March 2008



FORWARD LOOKING STATEMENTS

This presentation is of a purely informative nature and does not constitute an offer to sell, exchange or buy securities issued by Autogrill.

It contains forward-looking data and, as such, is subject to risks and uncertainties which could cause actual results, performance or events to differ materially from those expressed or implied in such statements.

The risks and uncertainties that could affect these forward-looking statements are difficult to predict.

Some of these risks and uncertainties include, among others, on-going competitive pressures in the sectors in which Autogrill Group operates, spending trends, economic, political, regulatory and trade conditions in the markets where the Group is present or in the countries where the Group's services and products are sold.

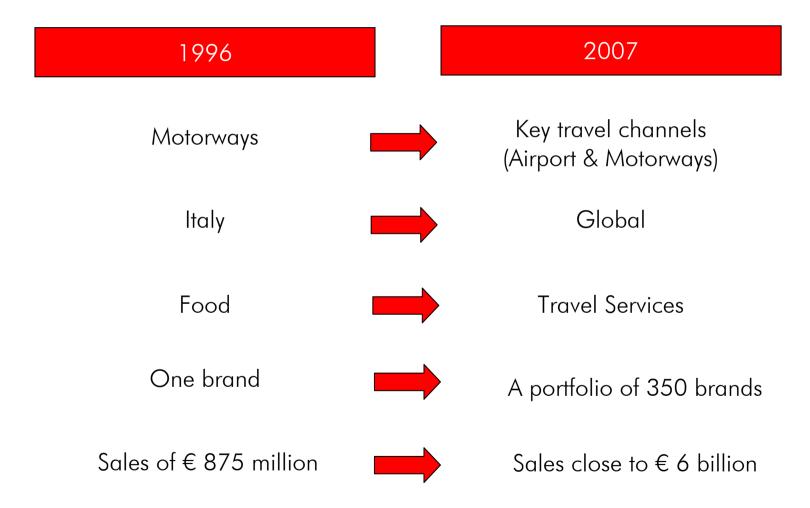
Autogrill is under usual and customary confidentiality obligations limiting the disclosure of certain matters prior to clearance by the Competition Authority and the closing of the transactions with the sellers.

Autogrill will provide supplemental financial and other information when it is appropriate, consistent with its legal obligations.

Until such time, Autogrill is providing such financial and other material information, in the form, it believes permitted at this time.



The Autogrill Journey





Aldeasa acquisition

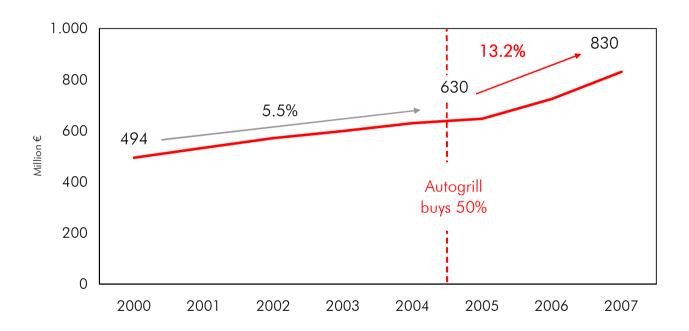
- Scope: 2007, Sales € 830m, Ebitda € 77.2m, Ebit € 66.4m (1)
- Growth: Spanish stronghold with robust traffic growth
 - -2000-07 growth rate: +5.9%
- Global footprint: South America, North America and Middle East
- Operational excellence: strong management and proven bidding track record
 - Atlanta, Kuwait and Vancouver awards
 - Spanish airport renewal



Aldeasa acquisition

Expansion abroad

ALDEASA SALES EVOLUTION



2004 Non-Spanish sales: ~15% of total sales

Pro-form Non-Spanish sales ⁽¹⁾: ∼30% of total sales



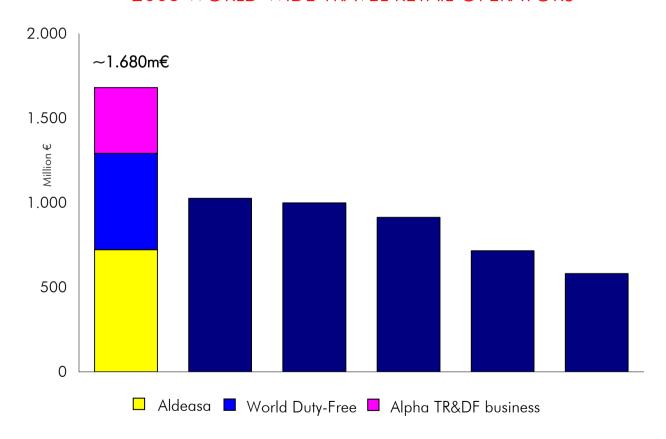
World Duty Free acquisition

- Scope: 2007, Sales £ 420m, Ebitda: £ 37.4m, Ebit: £ 29.3m (1)
- **Footprint**: U.K. is the first world-wide TR&DF market
 - 2001-2006 airport traffic growth rate: 5.4%
- Long term contract: 12 years
- Significant growth opportunities:
 - Open Sky agreement, Terminal 5, London Olympics Game
 - 2005-2030 airport traffic growth rate: 3%
- Operational excellence: leading edge category management and consumer insight
- Visibility: unique showcase and global reference point for travelers
 - North America and Asia



World-wide leader airport TR&DF operator with a global footprint

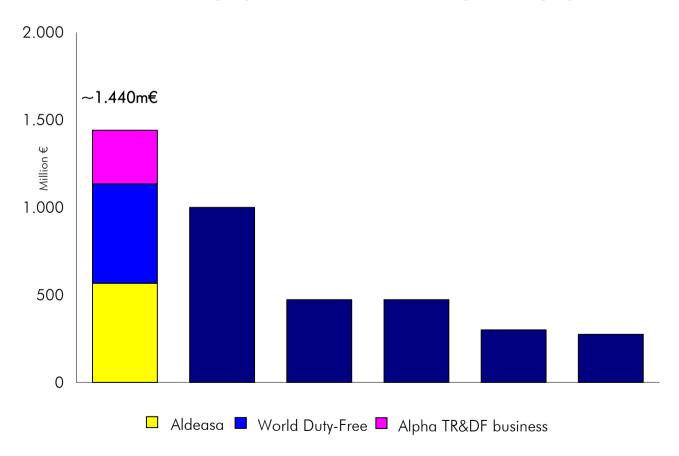
2006 WORLD-WIDE TRAVEL RETAIL OPERATORS





Leader in Europe - Significant scale advantage and platform for growth

2006 EUROPEAN TRAVEL RETAIL OPERATORS





A new game

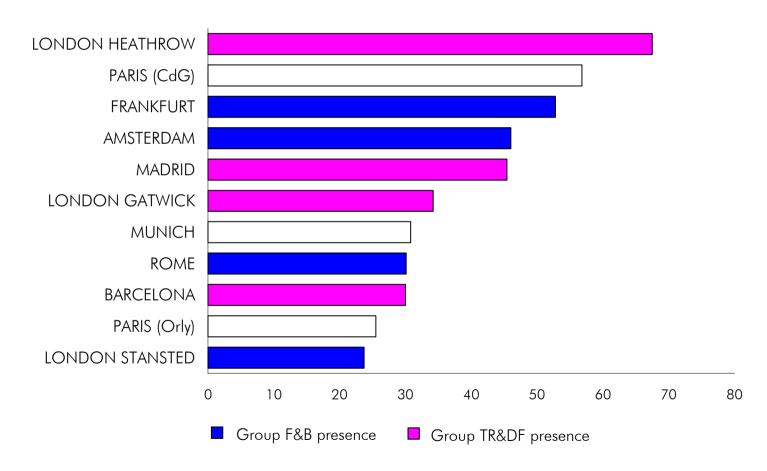
- A integrated European € 2 billion sales Group of companies
 - Aldeasa, the TR&DF Alpha business and World Duty Free
- Optimizing European buying and supply chain
- Transfer know-how and marketing excellence
- Sharing operational best practices
- Magnet for top talents



A new game

AUTOGRILL The leading travel service operator in European airports

TOP EUROPEAN AIRPORTS

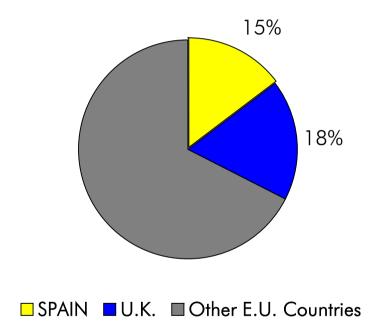




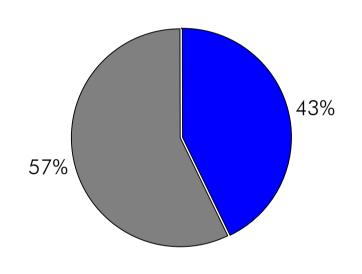
A new game

AUTOGRILL The leading travel service operator in European airports

2006 EUROPEAN AIRPORT TRAFFIC BREAKDOWN



2007 SPANISH AIRPORT TRAFFIC BREAKDOWN



■ Passengers from/to U.K.

■ Other E.U. Passengers

Global EU airport passengers: ~1.3 billion

Global Spain airport passengers: ~210 million



A new game

AUTOGRILL A new commercial approach — Catering to the needs of European travellers

- A new commercial approach: catering to the needs of the European travelers
- European category management
 - product
 - promotions and loyalties schemes
 - average ticket
- European store formats
- Sharing commercial best practices



A new game

Growing beyond Europe: strengths and competitive advantages

 European leadership, including Heathrow and Madrid



- Understand needs and develop targeted offer to specific Non-EU passengers
 - U.S.
 - India
 - Middle-East

"Dual" leadership F&B and TR&DF



- Accelerate developments in emerging market
 - sales synergies: same customers, same landlords
 - access to talent



A new game

Growing beyond Europe: strengths and competitive advantages

• 2002-2007E airport traffic growth: +19%

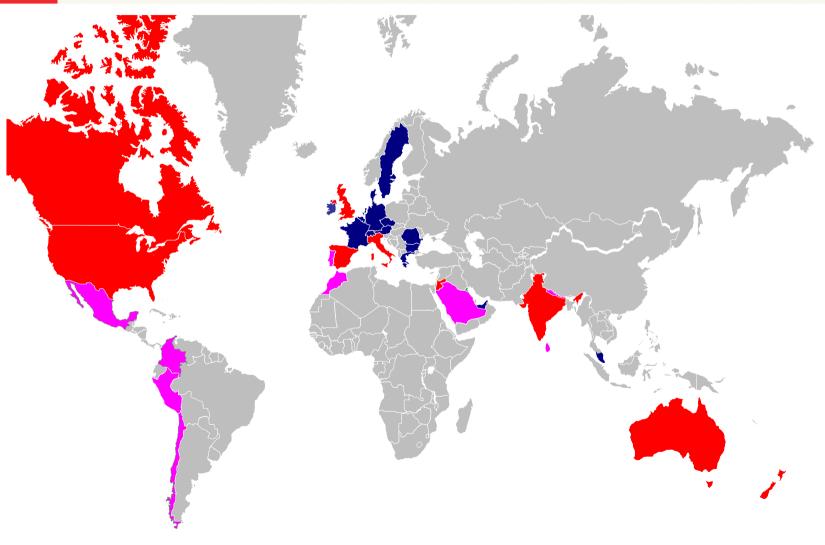


- Autogrill F&B operations
- Alpha Airport TR&DF operations



A new game

Group global footprint: a formidable platform for growth





Transaction overview

- € 1 billion financing
 - € 0.9 billion acquisition financing for Aldeasa and Word Duty Free acquisitions
 - € 0.1 billion revolving credit facility with general purpose
- Purchase price: € 275m for Aldeasa and € 715m for World Duty Free
- Consolidation of 50% Aldeasa debt: € 80m

Net Financial Position (as of Dec. 31, 2007)	1,162
Aldeasa	275
World Duty Free	715
Aldeasa 50% consolidation debt	80
Pro-Forma Net Debt post Acquisition	2,232

Pro-forma Net Debt / Pro Forma Ebitda 2007: ~3.4x

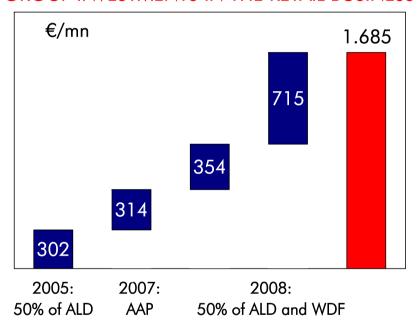
- Group contractual covenants of Net Debt / Ebitda: 3.5x with an acquisition spike to 4.0x for 18 months
- Autogrill is a cash generative company and will reach a Net Debt / Ebitda ratio below 2.5x by 2010



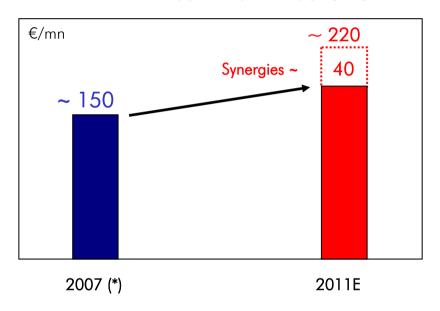
Transaction overview

AUTOGRILL The retail platform: investments and expected profitability

GROUP INVESTMENTS IN THE RETAIL BUSINESS



RETAIL EBITDA 2007 – 2011E EVOLUTION







Annex

- UK Airport Traffic
 - Historical Evolution
 - Breakdown by airport
 - London airports
- The TR&DF market
 - Global Data
 - Dimension
 - Market breakdown by channel, by region and by product groups
 - World's Top 12 countries
 - The Airport Channel
 - Dimension and breakdown by region and product groups
 - World's Top 12 airports

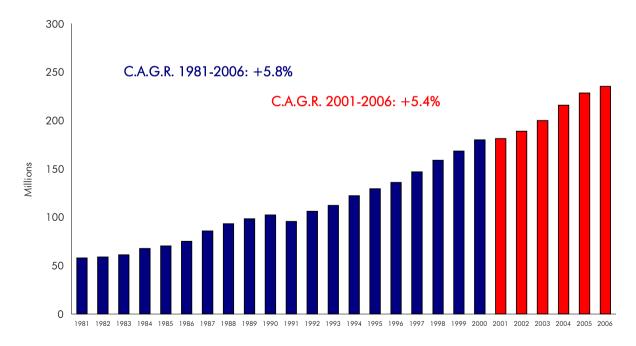


Annex

U.K. Airport Traffic - Historical Evolution

- In the last 25 years, U.K. airport traffic increased by approximately 5.8% annually to 235 million passengers
- Between 2001 and 2006 traffic average growth was 5.4%

U.K. AIRPORT PASSENGERS TRAFFIC



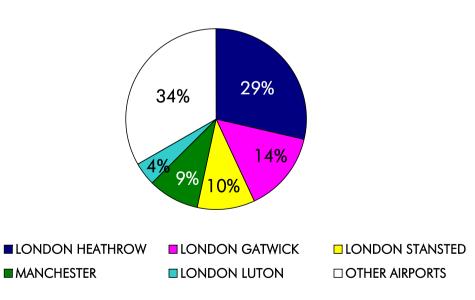


Annex

AUTOGRILL U.K. Airport Traffic - Historical Evolution - Breakdown by Airport

- With more than 65m passengers in 2006, London Heathrow is the largest airport in Europe and the 3rd in the world
- U.K. airport traffic is extremely concentrated:
 - Top-5 airports accounted for more than 65% of the total
 - 4 airports (the 3 main of London and Manchester) totalled every year over 10m passengers

2006 U.K. AIRPORT TRAFFIC BREAKDOWN by AIRPORT



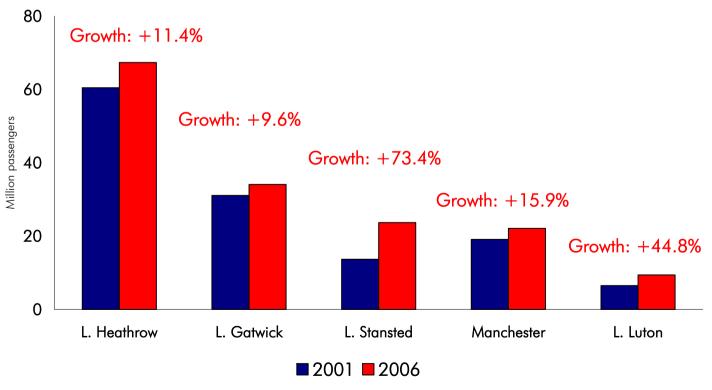


Annex

U.K. Airport Traffic - Historical Evolution - Breakdown by Airport

 Among the Top-4 U.K. airports, London Stansted is the one which totalled highest growth rate in the period 2001-2006

U.K. TOP 5 AIRPORT TRAFFIC EVOLUTION



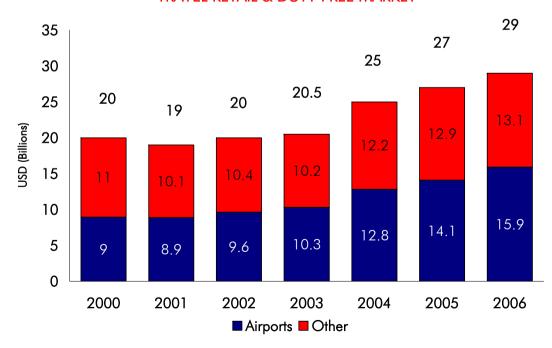


Annex

AUTOGRILL The TR&DF Market - Global Data - Market Size

- The size of the world-wide TR&DF market is estimated at \$ 29 billion with airports accounting for \$ 16 billion (or 55% of the total market)
- Between 2000 and 2006 the entire market grew on average by more then 6%, with airports increasing close to 10%

TRAVEL RETAIL & DUTY FREE MARKET



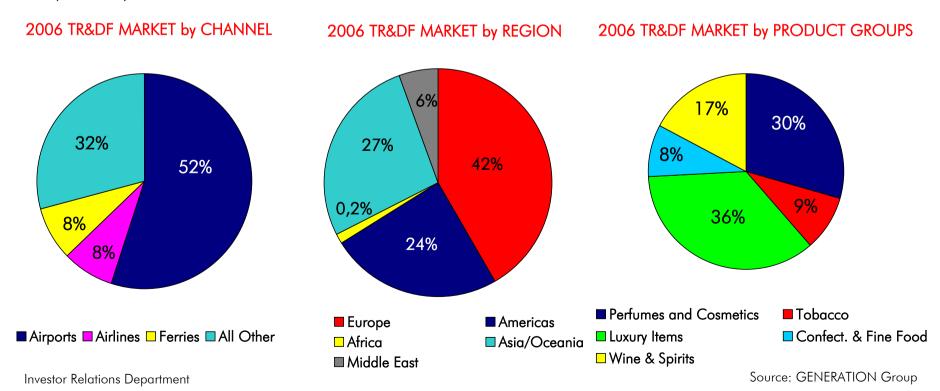
Source: GENERATION Group



Annex

AUTOGRILL The TR&DF Market - Global Data - Market Breakdown

- Europe by far the most important market grew in 2006 by around 6%. "Asia&Oceania" and "Americas" increased approximately by 9% and 6% respectively
- "Luxury Goods" is the most important product group and in 2006 it grew by 6% on previous year. "Perfumes& cosmetics" and "wine&spirits" increased approximately by 13% and 5% respectively





Annex

AUTOGRILL The TR&DF Market - Global Data - World's Top Countries

Sales in US\$ million

	> \$ 2.000m		United Kingdom South Korea
	> \$ 1.000m	3.	U.S.A.
		4.	France
	> \$ 900m	5.	United Arab Emirates
		6.	U.S. Virgin Island
		7.	Germany
•	> \$ 800m	8.	Finland
_	> \$ 700m	9.	Singapore
•	> \$ 600m	10.	. Spain
		11.	. Japan
		12.	. Hong Kong



lη

CREATING THE GLOBAL TRAVEL SERVICE COMPANY

Annex

The TR&DF Market - The Airport Channel - Market size and Breakdown

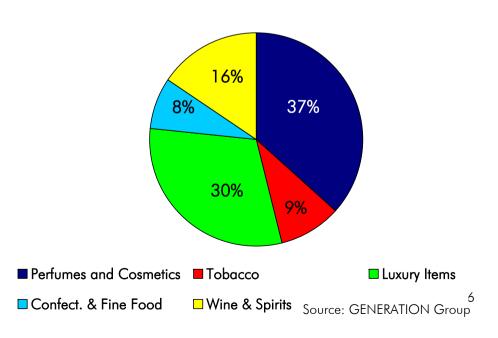
- The airport TR&DF market is estimated at around \$ 16 billion. In the last 6 years, the airport market grew on average by 10%
- Half of sales are generated in Europe with another third being generated in the Asia/Pacific Region
- "Perfumes & cosmetics" is the most important product group, "luxury items" is the second one

2006 AIRPORT SALES by REGION

28% 49%

■ Europe ■ Americas ■ Africa □ Asia/Oceania ■ Middle East

2006 AIRPORT SALES by PRODUCT GROUPS





Annex

AUTOGRILL The TR&DF Market - Global Data - World's Top Airports

Sales in US\$ million

	> \$ 900m		London Heathrow Seul
	> \$ 700m	3.	Dubai
	> \$ 500m	4.	Singapore
•	> \$ 400m	5.	Amsterdam
		6.	Paris Charles del Gaulle
	> \$ 300m	8. 9. 10.	Hong Kong Frankfurt London Gatwick Bangkok Manchester